run on 10/16/2018







surveys BCPS Student Survey (Elementary 3-5) 2018

run on 10/16/2018

	_
- ((
	~
100	100

Student Survey (Elementary) for Schools

1 survey(s) 263 response(s)

Report Filters

School: Race: N/A N/A

Grade: N/A

Gender: N/A

Ethnicity: N/A

Tag: N/A



run on 10/16/2018



Student Survey (Elementary) for Schools

1 survey(s) 263 response(s)



AdvancED Certified Content

Report Summary

Overall Score: 2.76

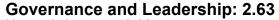
Network Average: 2.77



By Survey Section



Network Average: 2.9



Network Average: 2.68

Teaching and Assessing for Learning: 2.8

Network Average: 2.78

Resources and Support Systems: 2.77


Network Average: 2.82

Using Results for Continuous Improvement: 2.65

Network Average: 2.66

Section Score | Network Average

Section Score | Network Average









2.65



run on 10/16/2018



Student Survey (Elementary) for Schools

1 survey(s) 263 response(s)



AdvancED Certified Content

Highest Scoring Items





run on 10/16/2018



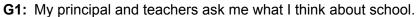
Student Survey (Elementary) for Schools

1 survey(s) 263 response(s)



AdvancED Certified Content

Lowest Scoring Items





2.21











run on 10/16/2018

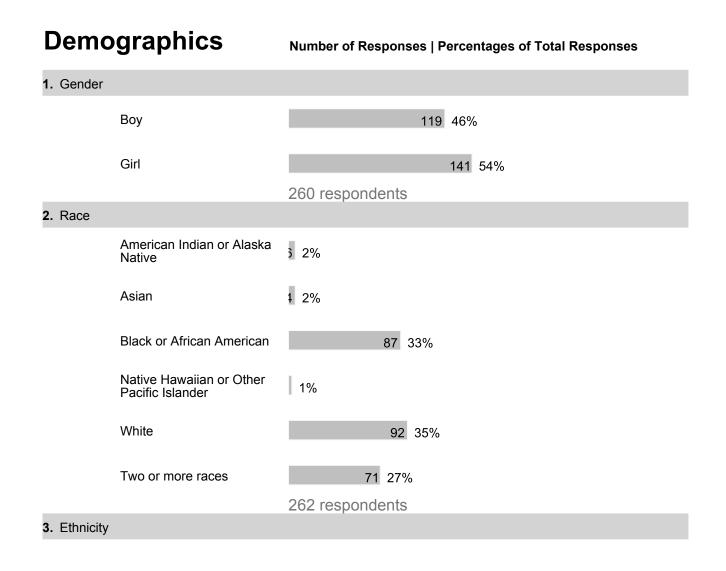


Student Survey (Elementary) for Schools

1 survey(s) 263 response(s)



AdvancED Certified Content



Hispanic 105 40%

Not Hispanic or Latino 156 60%

261 respondents

4. Grade

3rd grade 61 23%

4th grade 103 39%

5th grade 99 38%

263 respondents



BCPS Student Survey (Elementary 3-5) 2018 run on 10/16/2018

Student Survey (Elementary) for Schools

1 survey(s) 263 response(s)



AdvancED Certified Content

C. Purpose and Direction

Section score: 2.91 Network average: 2.9

I Agree

3

1

I Don't Agree

_				_	
1.	In my school	l my principa	ıl and teachers	want every	student to learn.

2. In my school I am learning new things that will help me.

Percentage of Total Responses			
244	16	0	
94% 260 respondents	6%	0%	
231	28	1	
89% 260 respondents	11%	0%	

I'm Not Sure

2

Number of Responses

D. Governance and Leadership

Section score: 2.63 Network average: 2.68

3	2	1

I'm Not Sure

I Don't Agree

I Agree

Number of Responses				
Percentage of Total Responses				
166 75 19				
64% 260 respondents	29%	7%		
114	122	24		
44% 260 respondents	47%	9%		
253	6	1		
97% 260 respondents	2%	0%		

1. In my school I am treated fairly.

2. In my school students treat adults with respect.

3. In my school my teachers want me to do my best work.

E. Teaching and Assessing for Learning

Learning			
Section score: 2.8 Network average: 2.78	3	2	1
	Nun	mber of Responses	5
	Percenta	age of Total Respo	nses
	231	24	4
1. My teachers help me learn things I will need in the future.	89% 259 respondents	9%	2%
	225	32	2
2. My teachers use different activities to help me learn.	87% 259 respondents	12%	1%
	179	61	19
3. My teachers listen to me.	69% 259 respondents	24%	7%
	240	16	3
My teachers tell me how I should behave and do my work.	93% 259 respondents	6%	1%
	178	58	23
5. My teachers ask my family to come to school activities.	69% 259 respondents	22%	9%
	202	49	8
6. My teachers always help me when I need them.	78% 259 respondents	19%	3%
7. My teachers tell my family how I am doing in school.	224	31	4

I Agree

I'm Not Sure

I Don't Agree

	86% 259 respondents	12%	2%
8. My teachers care about students.	241	14	4
	93% 259 respondents	5%	2%

F. Resources and Support Systems

I Agree

I'm Not Sure

I Don't Agree

Section score: 2.77 Network average: 2.82

3

2

1

	Number of Responses Percentage of Total Responses		3
			nses
	137	108	12
My school is safe and clean.	53% 257 respondents	42%	5%
	213	38	6
2. My school has many places where I can learn, such as the library.	83% 257 respondents	15%	2%
	250	6	1
3. My school has computers to help me learn.	97% 257 respondents	2%	0%
4. My school wants children in our school to help each other even if we are	212	39	6
not friends.	82% 257 respondents	15%	2%

G. Using Results for Continuous Improvement

Section score: 2.65 Network average: 2.66

0.0.90. =.00	

- 2. My principal and teachers tell children when they do a good job.
- **3.** My principal and teachers help me to be ready for the next grade.

1 Agree	Till Not Out	i boil t Agree
3	2	1
1	Number of Respons	es
Perce	entage of Total Resp	oonses
111	88	58
43% 257 respondents	34%	23%
220	31	6
86% 257 respondents	12%	2%
240	12	5
93%	5%	2%

I'm Not Sure

I Don't Agree

I Agree

257 respondents

H. Open-Ended Questions

- 1. What do you like the most about your school?
- 2. What is one thing you don't like about your school?
- 3. What is one idea that would make your school a better place?